QIS 65 | 400/230 V | 50HZ



Technical specifications

Diesel Generator Set



Voltage: 400/230 V Frequency: 50HZ

TECHNICAL INFORMATION

Genset Image for illustration purposes only

Standby Power (ESP)	kVA	64
	kW	51
Prime Power (PRP)	kVA	60
	kW	48
Rated current 3ph (LTP)	А	91,7
Mechanical structure		Soundproofed
Engine		CUMMINS 4BTA3.9-G2
Alternator		ATLASCOPCO ACA225D
Control card		DEEP SEA 4620
Measures (L x W x H) mm 2.220	mm	2.280 x 0.980 x 1.265
Empty weight	kg	1175
Fuel tank	L	104
Acoustic pressure, LpA	dB(A) a 7	70
Acoustic power LwA	dB(A)	96

Voltages	Prime Power (PRP)		Standby Power (ESP)	
e ontrageo	(kVA)	(kW)	(kVA)	(kW)
380/220	60	48	64	51
400/230	60	48	64	51
415/240	60	48	64	51

Notes:

PRIME POWER: Electrical power data available at a variable load without limits of hours per year. An overload of 10 % is allowed for 1 hour of every 12. In accordance with ISO 8528/1 (2005) – PRP

STANDBY POWER: Electrical power data at variable load in an emergency in accordance with standard ISO 8528/1 (2005) – ESP. Overloads of emergency power are not allowed.

The standard reference conditions are: 25 °C, 100 kPa and 30% relative humidity. Diesel density: 0.835 g/cm3.

General description

Specifically developed for the industrial applications, this stationary soundproof generator set is easy to use and straightforward to maintain. The available features & options are designed to fully meet the requirements of all industrial applications. The generator set will automatically start on mains failure and cool down and stop as soon as the mains come back. The generator set also controls the load transfer between mains (utility) and generator set. It can also be start-up by means of an external signal.

It's your solution for Predictable Power.

Engine

4BTA3.9-G2 CUMMINS diesel 4 stroke engine, with turbo, with direct injection and electronic regulation of the engine speed.

Engine brand	CUMMINS	Engine Capacity (I)	3,9
Model	4BTA3.9-G2	Bore (mm)	102
R.P.M.	1500	Stroke (mm)	120
Fuel	Diesel	Compression ratio	17.3:1
No. of cylinders	4 L	Type of regulation	Electrical

Cooling System

Cooling of the sleeves using cooling fluid comprised of water and glycol at 50% in a closed circuit driven by the engine pump.

The circuit is completed with a blower fan driven by the engine, radiator, expansion tank, cooling fluid purge system towards the outside of the bedplate and protections of all the running surfaces.

Cooling type	Water	Limit ambient temperature (^o c)	40
Coolant capacity (I)	9		

Coolant heater with heating element is available as an option. An adjustable thermostat is included to maintain the temperature at optimum range and facilitate the starting of the engine.

|--|

Lubrication System

The lubrication system of this diesel engine comprises the oil pan, oil filter, oil switch and gear oil pump driven by the engine. All the components are original from the engine manufacturer.

It can be completed by an optional manual oil sump drain pump.

	Oil capacity (I)	9,5	
--	------------------	-----	--

Air intake system

Air intake system for combustion with filtering device and filter change indicator; originals from the engine manufacturer. Intake air cooling after the turbo by means of an air/air exchanger.

Intake air flow (m ³ /min) 3,3

Exhaust System

The exhaust system consists of pipes, bellow, interior and exterior aluminized steel exhaust silencer that is highly resistant to corrosion, rain cap and hot part protections.

Tª gas emission (ºC)	538	Engine Capacity (I)	3,9
Gas flow (m3/min)	8,9	Outlet diameter (")	
Number of exhaust	1		

Start System

Start system that uses an electrical motor, battery and battery charge alternator that is driven by the engine itself. The start motor and the battery charge alternator are originals from the engine manufacturer.

|--|

Fuel supply system

The fuel system consists of a fuel tank, feed pump, water separator fuel filter including 30 microns filtering element, injection pump and injection nozzles.

The fuel tank is made from plastic to prevent rust and includes a filling connection with cap and key, a cleaning hatch and draining plug for easier maintenance. The fuel level is controlled thanks to a fuel level sensor with an analogue gauge mounted in the control cubicle.

Fuel consumption panel

(range according to the standard configuration)

Lood	Prime Power (PRP)		Standby Power (ESP)	
Load	(l/h)	Range (h)	(l/h)	Range (h)
0%	2,9	36	2,9	36
50%	7,1	15	7,9	13
75%	10,1	10	10,9	10
100%	13,3	8	13,4	8

Alternator

Atlas Copco alternator with 4 poles, with a lifetime lasting greased bearing, H class insulation, without brushes, 2/3 pitch and AVR (Automatic Voltage Regulator)

Protection of all the windings by means of 2-part high quality polyester resin impregnation. The stator windings receive a double impregnation. Final finish with a coat of EG43 varnish.

Shunt excitation system that provides overload of 1,6 times the nominal current. The auxiliary winding as optional with overload capacity 3 times the nominal current for 20 s.

loining of engine and alternator through flexible disc coupling.

QIS 65 | 400/230 V | 50HZ

Regulations:

- IEC 34-1
- GB 755
- EN 60034
- VDE 0530
- BS 5000
- NEMA MG1-22
- ISO 8528:3

Incorporates electromagnetic emissions suppressor in accordance with standard VDE 0875, class K.

Engine brand	Atlas Copco	Voltage Stability	±1%
Model	ACA225D	Performance at 75% p.f. 0.8 (%)	90
Alternator Power (kVA)	60	Performance at 100% p.f. 0.8 (%)	89
Number of wires	12	Direct subtransient reactance X"d (%)	12
IP Alternator	IP 23	Subtransient time constant, T"d (ms)	7
Excitation system	SHUNT	Zero sequence reactance, Xo (%)	10
AVR model	SX460	Short-circuit ratio, Kcc	0,45

Bed plate

The engine-alternator set is coupled to the bedplate by means of anti-vibration shock mounts that absorb almost all the vibrations.

The base frame is able to hold 100% of the liquids of the genset, reducing any potential environmental impact. It has a drainage plug.

Sound proofed canopy

The canopy includes an external access to the lifting beam and push to close latches with key. The lifting beam is available as an option.

It is lined inside with a noise-absorbing material of polyurethane foam with a 30 mm thick waterproof protector veil with a density of 25 kg/m3.

It also has an emergency shutdown pushbutton that is accessible from the outside.

Electric panel

Easily accessed control cubicle integrated in the generator set with digital controller providing advanced engine monitoring and protection features. Performance and maintenance requirements can also be observed. The cubicle includes multi-poles thermal-magnetic protection circuit breaker against overloads and short-circuits. Has a circuit breaker, manually actuated, with thermal-magnetic protection against overloads and short-circuits.

Circuit Breaker rated current (A)	100A 4P R	Battery charger	DSE 9255 - 24V 5A
--------------------------------------	-----------	-----------------	-------------------

Has a DEEP SEA battery charge maintainer, designed to be permanently connected to the battery and maintains it charged to its maximum capacity.

Has no moving parts. The charger switches to floating mode when the charge is complete

Low wave distribution:

- THC < 5%
- THD < 5%
- THF (IEC) < 2%
- TIF (NEMA) < 50

Control Card

DEEP SEA control plate, DSE 4620 with grid monitor that starts-up the generator set when it detects a failure in the electrical power supply from the grid and sends a signal to the switching panel to switch from the grid position to the group position. Once the power supply has been re-established, it sends an order to the switching panel to transfer the generator set power to the grid and shuts-down the generator set once it has cooled down. It also starts-up the generator set using an external signal.

Also, control plate DSE 4620 checks a large number of parameters of the generator set which allows it to display information, statuses and alarms. If required, it will shutdown the generator set: Due to high coolant fluid temperature, low oil pressure, low coolant fluid level, etc.

Includes a LCD screen with lighting, 2 navigation menubuttons, independent operational mode buttons, and alarms and status indicating LEDs.

Communications via USB, and Completely configurable using a PC in Windows environment and free Scada type software in real time.

Includes reading and displaying of parameters with RMS values, real time clock, events history log up to 15 events and programming of alarms, events, start-ups and shutdowns.

Operating modes: START-UP, SHUTDOWN, AUTO, MANUAL AND TEST.

Generator

- Generator voltage (L-N)
- Generator voltage (L-L)
- Generator frequency
- Generator current
- kW
- kVA
- kWh
- kVAh
- Power factor

Grid

- Grid voltage (L-N)
- Grid voltage (L-L)
- Grid frequency

Engine

- Turn speed
- Cooling fluid temperature
- Oil pressure
- Hour meter
- Battery voltage
- No. of start-ups
- Fuel level

2387 L2H 2387	т	230V L1N 230V 230V L2N 230V
\$	۰ <u>ج</u>	230V L3N 230V 🎽

Protections

- Start-up fault (generator set shutdown)
- High coolant temperature (alarm and generator set shutdown)
- Low oil pressure (alarm and generator set shutdown)
- Low fuel level (alarm)
- Low cooling fluid level (generator set shutdown)
- Overload (alarm and generator set shutdown)
- Battery voltage high (alarm)
- Battery voltage low (alarm)
- Battery charge alternator failure (alarm)
- Generator low frequency (alarm and shutdown)
- Generator high frequency (alarm and shutdown)
- Generator low voltage (alarm and shutdown)
- Generator high voltage (alarm and shutdown)
- External emergency shutdown (shutdown)
- Engine overspeed (shutdown)
- Maintenance interval (alarm)

PTB

Optional Cabinet for switching between the grid and the generator set by means of Schneider brand contactors with an integrated mechanical and electrical interlocking device.

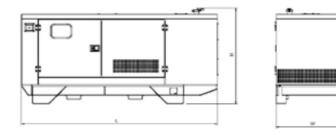
Controlled by free voltage contacts and based on contactors technology, this PTB allow the load transference between two sources (mains-generator). Mechanical and electrical interlocking systems guarantee the safety of the transference.

РТВ

4P 125A 230-240V L-N CCM

Dimensions and weight

ниеттапк сарастту	8h	24h	48h
Lenght, L (mm)	2280	2280	2280
Width, A (mm)	980	980	980
Height, H (mm)	1265	1583	1754
Net Weight (kg)	1175	-	-



Performance class

Execution class in accordance with ISO 8528/5 (2005) taking into account the behaviour of the generator set in a permanent mode of operation with different load levels, as well as in a temporary mode of operation due to shocks in the load.

Performance class	G2	

Regulation

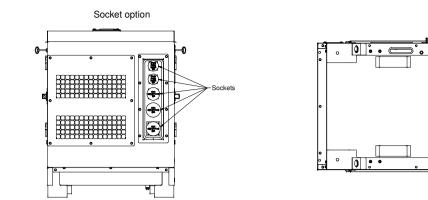
The generator set has a CE Marking that includes the following directives:

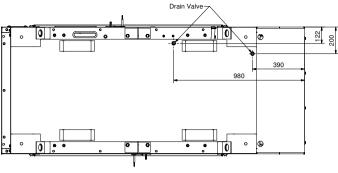
- 2006/42/EC Machine Safety.
- 2014/35/EU Low Voltage.
- 2014/30/EU Electromagnetic compatibility.
- 2000/14/EC Noise emissions of machines outdoors in soundproof generator sets..

Regulation (EU) 2016/1628 Gases and contaminating particles emissions only for groups within its scope of stationary application.

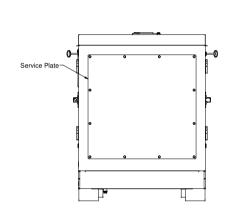
Applicable international regulations:

- ISO 8528
- ISO 3046
- BS 5000
- IEC 60034

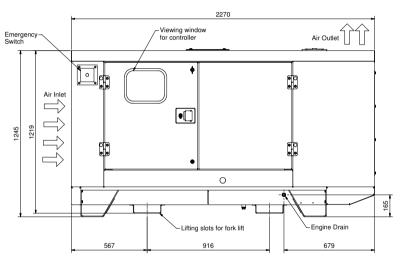


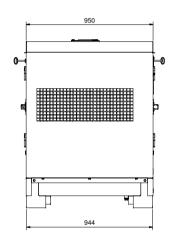


Standard



All materials supplied are in compliance with the requirements of the List of Prohibited Substances

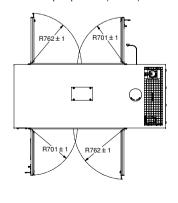




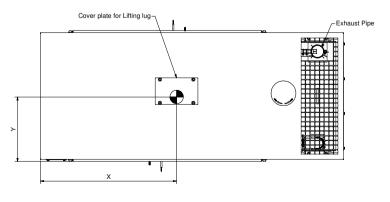
9829370004

Parent 3D model

Door open position (1:20)

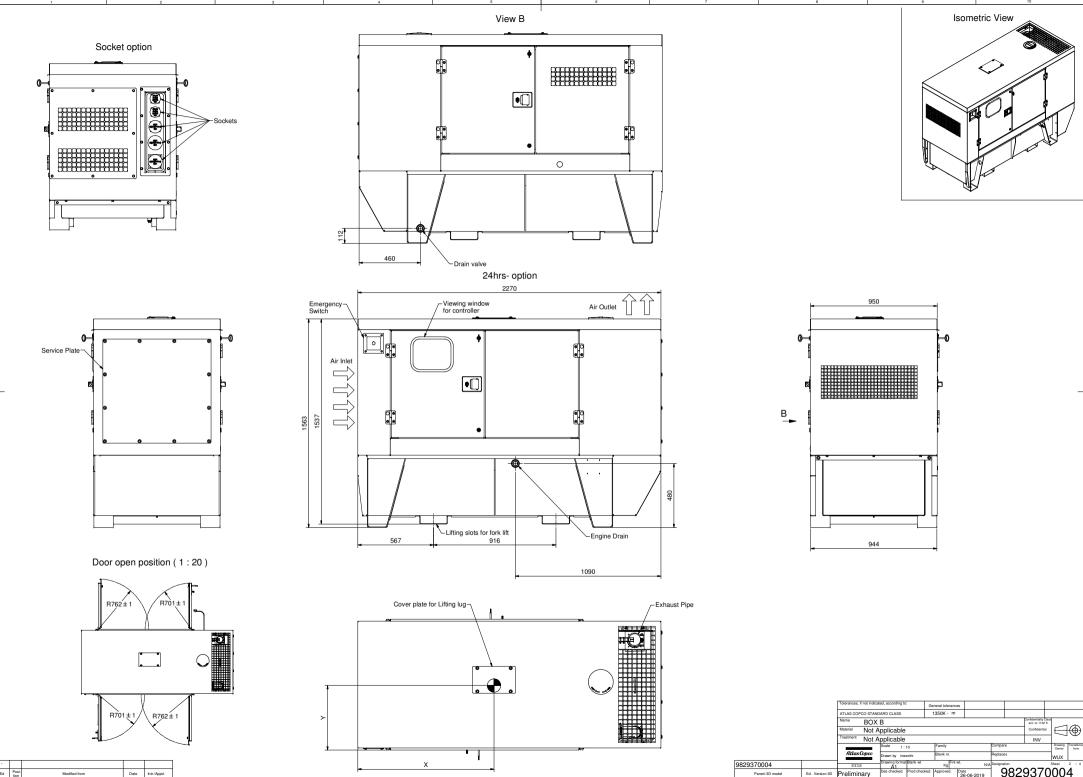


Date Intr./Appd.



T	Туре				BOX- B				
C					QIS65U				
To	Total max. Weight				1106				
	Center of gravity								
Ne	t Mass	Хх	Ху	Xz	Wet Mass	s Xx	Ху	X	z
kg	r	nm	mm	mm	kg	mm	mm	mm	
11		020	483	NA	1225	1020	483	NA	
Tole	Tolerances, if not indicated, according to: General tolerances								
ATL	ATLAS COPCO STANDARD CLASS 1350K - m								
Narr	Name BOX B				Confidentiality Clas acc. to 1102 K	-	<i>•</i>		
	Material Not Applicable						E	⊕)	
Trea	Treatment Not Applicable					INV	-	Ψ.	
		Scale	1:10	Family		Compare		Drawing Owner	Transferred from
	AtlasCopco Drawn by			Blank nr.	Replaces			wux	
	STATUS	Drawing for A1	rmat Blank wt	Kg Fini w	L N/	Designation			1 / 4
Ed . Version 3D Pre	eliminary	Des check	ed. Prod check	ked. Approved.	Date 26-06-2019	982	<u>29370</u>	<u>004</u>	4

Isometric View



CONFIDENTIAL: The documents page 19 of Attac C E -E -

All materials supplied are in compliance with the requirements of the List of Prohibited Substances

Ed . Version 3D Preliminary

Kg Firt wt. N/A Designation Sheet 2 / Orded 26-06-2019 9829370004

